

# 22-23 Climate Survey for Parents/Guardians

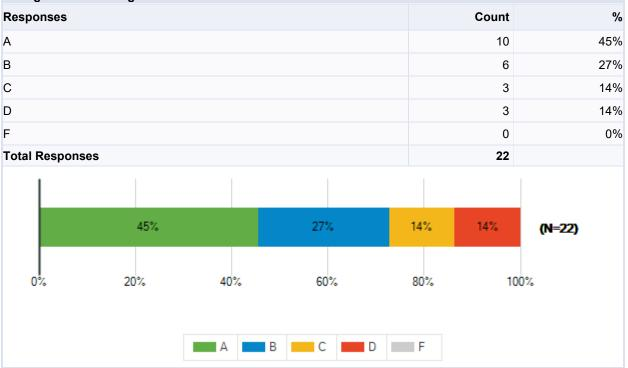
Survey Results

**Hutchison Elementary** 

Lamar Consolidated ISD February 1 - 22, 2023



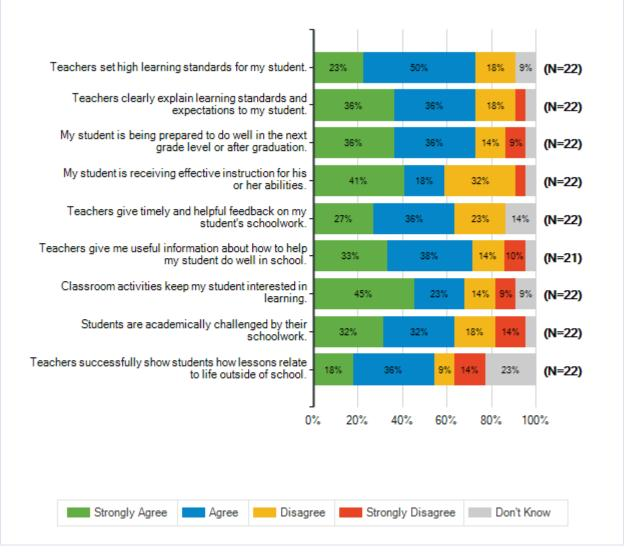
Students receive grades of A, B, C, D or F to report the quality of their work. What grade would you give the overall quality of the education at your student's school? On this scale, A represents outstanding, C is average and F is failing.



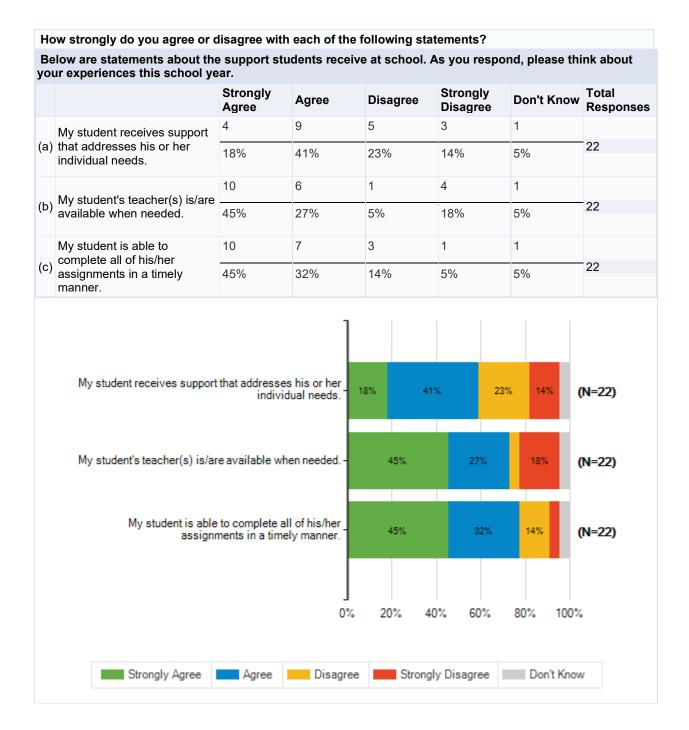
### How strongly do you agree or disagree with each of the following statements?

Below are statements about the quality of education your student receives at this school. As you respond, please think about your experiences this school year.

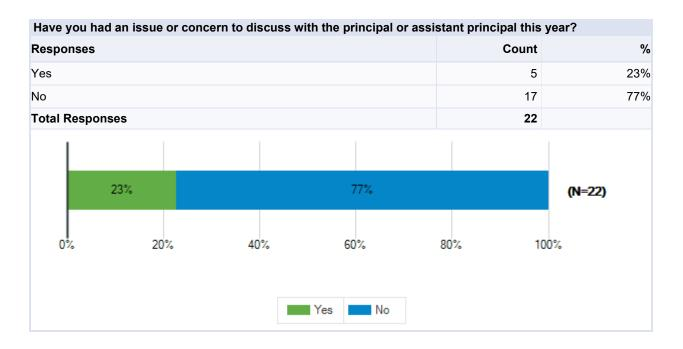
		Strongly Agree	Agree	Disagree	Strongly Disagree	Don't Know	Total Responses
	Teachers set high learning	5	11	4	0	2	
(a)	standards for my student.	23%	50%	18%	0%	9%	22
	Teachers clearly explain	8	8	4	1	1	
(b)	learning standards and expectations to my student.	36%	36%	18%	5%	5%	22
	My student is being prepared	8	8	3	2	1	
(c)	to do well in the next grade level or after graduation.	36%	36%	14%	9%	5%	22
	My student is receiving	9	4	7	1	1	
(d)	effective instruction for his or her abilities.	41%	18%	32%	5%	5%	22
	Teachers give timely and	6	8	5	0	3	
(e)	helpful feedback on my student's schoolwork.	27%	36%	23%	0%	14%	22
	Teachers give me useful	7	8	3	2	1	
(f)	information about how to help my student do well in school.	33%	38%	14%	10%	5%	21
	Classroom activities keep my	10	5	3	2	2	
(g)	student interested in learning.	45%	23%	14%	9%	9%	22
	Students are academically	7	7	4	3	1	
(h)	challenged by their schoolwork.	32%	32%	18%	14%	5%	22
	Teachers successfully show	4	8	2	3	5	
(i)	students how lessons relate to life outside of school.	18%	36%	9%	14%	23%	22



	w strongly do you agree or d	lisagree with	each of the	following sta	itements?		
	low are statements about the ur experiences this school ye		idents receiv	/e at school.	As you respo	nd, please thi	nk about
		Strongly Agree	Agree	Disagree	Strongly Disagree	Don't Know	Total Response
	There is a teacher, counselor, or other staff member to	9	8	2	1	2	
(a)	whom my student can go to for help with a school problem.	41%	36%	9%	5%	9%	22
	There is a teacher, counselor, or other staff member to	7	4	6	2	3	
(b)	whom my student can go to for help with a personal problem.	32%	18%	27%	9%	14%	22
	Students receive the support they need to prepare for the	6	8	6	1	1	
(c)	next grade level/life after high school.	27%	36%	27%	5%	5%	22
	This school offers students a	2	6	11	1	2	
(d)	variety of extracurricular activities.	9%	27%	50%	5%	9%	22
	There is a teacher, counsel to whom my student can go			41%	36%	9% 9% (	N=22)
	There is a teacher, counsel to whom my student can go to			32%	18% 27%	9% 14% <b>(</b>	N=22)
	Students receive the suppor the next grade le	t they need to j vel/life after hi	prepare for _ igh school. <sup>_</sup>	27%	36%	27% (	N=22)
	This school o	ffers students a extracurricula	a variety of	% 27%	50%	9% (	N=22)
			0%	20% 4	0% 60%	80% 100%	

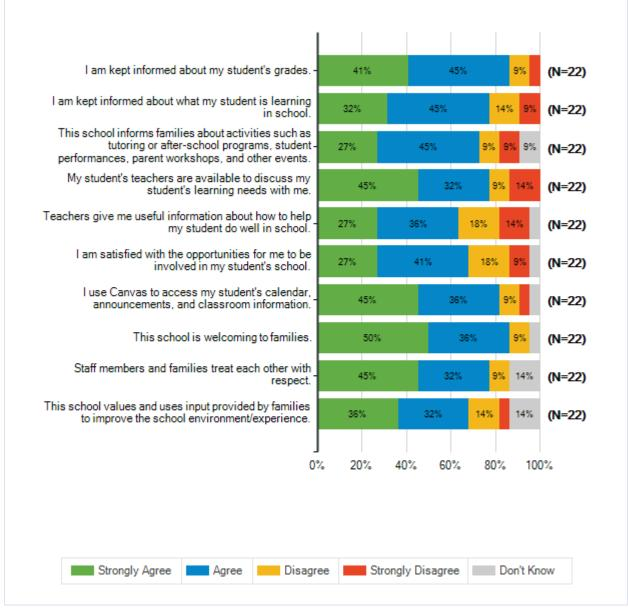


		Strongly Agree	Agree	Disagree	Strongly Disagree	Don't Know	Total Responses
	The principal and assistant	5	11	3	1	2	
a)	principal(s) make decisions that are in the best interests of all students.	23%	50%	14%	5%	9%	22
	The principal and assistant principal(s) clearly	5	9	5	1	2	
b)	communicate the school's goals for the upcoming school year.	23%	41%	23%	5%	9%	22
	The principal and assistant principal(s) are visible on	7	11	1	0	3	
c)	campus throughout the school day.	32%	50%	5%	0%	14%	22
	The principal and assistant	9	8	1	0	4	
d)	principal(s) are visible at school events.	41%	36%	5%	0%	18%	22
	The principal and as decisions that are			23%	50%	14% 9%	(N=22)
	The principal and ass communicate the school	's goals for th	oal(s) clearly ne upcoming -	23%	41%	23% 9%	(N=22)
		:	school year.				
	The principal and assista on campus th	ant principal (s roughout the	s) are visible school day.	32%	50%	14%	(N=22)
	The principal and assista		s) are visible hool events.	41%	36%	18%	(N=22)
			-	6 20% 4		80% 100%	



	bsp nen you have had an issue o	r concern to	o discuss wit	h a school ad	ministrator		
		Strongly Agree	Agree	Disagree	Strongly Disagree	Don't Knov	, Total Responses
	ha an dha suga asailadh da	0	4	1	0	0	
a)	he or she was available to talk to you.	0%	80%	20%	0%	0%	5
	he or she was courteous	0	4	0	1	0	
b)	and listened to your concerns.	0%	80%	0%	20%	0%	5
	he or she responded to	0	4	0	1	0	
c)	your concerns in a professional manner.	0%	80%	0%	20%	0%	5
	he or she resolved your	0	2	2	1	0	
d)	concerns.	0%	40%	40%	20%	0%	5
	ne or and w		o tane to you.			20%	(4-5)
	he or she wa	as available to	o talk to you	:	80%	20%	(N=5)
	he or she was court	teous and list	ened to your concerns.	4	80%	20%	(N=5)
	he or she respon	ded to your o	oncerns in a				
		professio	onal manner.		80%	20%	(N=5)
	he or sh	e resolved yo	ur concerns	40%	40%	20%	(N=5)
			] ۵%	20% 4	10% 60%	80% 100	%
	Strongly Agree	Agree	Disagre		gly Disagree	Don't Kno	

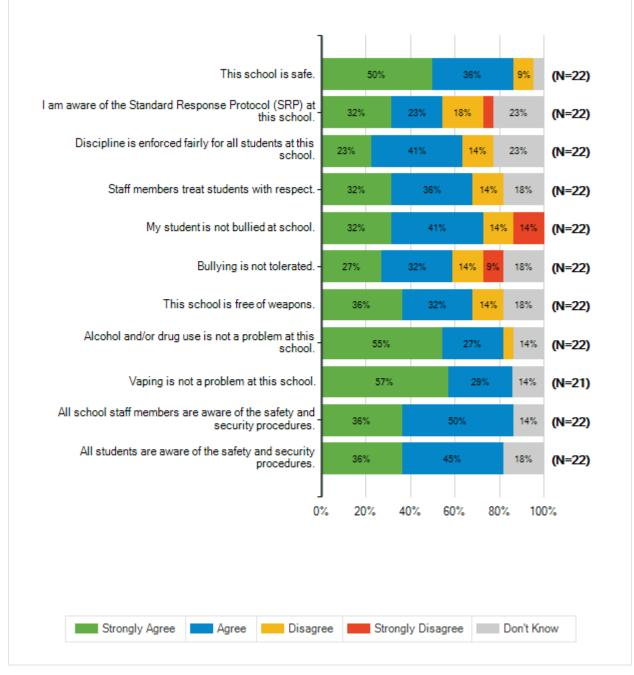
		Strongly Agree	Agree	Disagree	Strongly Disagree	Don't Know	Total Responses
	I am kent informed about my	9	10	2	1	0	
a)	I am kept informed about my student's grades.	41%	45%	9%	5%	0%	22
	I am kept informed about	7	10	3	2	0	
b)	what my student is learning in school.	32%	45%	14%	9%	0%	22
	This school informs families about activities such as tutoring or after-school	6	10	2	2	2	
c)	programs, student performances, parent workshops, and other events.	27%	45%	9%	9%	9%	22
	My student's teachers are available to discuss my	10	7	2	3	0	
d)	student's learning needs with me.	45%	32%	9%	14%	0%	22
	Teachers give me useful	6	8	4	3	1	
e)	information about how to help my student do well in school.	27%	36%	18%	14%	5%	22
	I am satisfied with the	6	9	4	2	1	
(f)	opportunities for me to be involved in my student's school.	27%	41%	18%	9%	5%	22
	I use Canvas to access my student's calendar,	10	8	2	1	1	
g)	announcements, and classroom information.	45%	36%	9%	5%	5%	22
	This school is welcoming to	11	8	2	0	1	
h)	families.	50%	36%	9%	0%	5%	22
	Staff members and families	10	7	2	0	3	
(i)	treat each other with respect.	45%	32%	9%	0%	14%	22
	This school values and uses input provided by families to	8	7	3	1	3	
(j)	improve the school environment/experience.	36%	32%	14%	5%	14%	22



How strongly do you agree or disagree with each of the following statements?

Below are statements related to safety and behavior. As you respond, please think about your experiences this school year.

		Strongly Agree	Agree	Disagree	Strongly Disagree	Don't Know	Total Responses
		11	8	2	0	1	
(a)	This school is safe.	50%	36%	9%	0%	5%	22
	I am aware of the Standard	7	5	4	1	5	
(b)	Response Protocol (SRP) at this school.	32%	23%	18%	5%	23%	22
		5	9	3	0	5	
(c)	Discipline is enforced fairly for all students at this school.	23%	41%	14%	0%	23%	22
	Staff members treat students	7	8	3	0	4	
(d)	with respect.	32%	36%	14%	0%	18%	22
	My student is not bullied at	7	9	3	3	0	
(e)	school.	32%	41%	14%	14%	0%	22
		6	7	3	2	4	
(f)	Bullying is not tolerated.	27%	32%	14%	9%	18%	22
	This school is free of	8	7	3	0	4	
(g)	weapons.	36%	32%	14%	0%	18%	22
	Alcohol and/or drug use is not	12	6	1	0	3	
(h)	a problem at this school.	55%	27%	5%	0%	14%	22
	Vaping is not a problem at	12	6	0	0	3	
(i)	this school.	57%	29%	0%	0%	14%	21
	All school staff members are	8	11	0	0	3	
(j)	aware of the safety and security procedures.	36%	50%	0%	0%	14%	22
	All students are aware of the	8	10	0	0	4	
(k)	safety and security procedures.	36%	45%	0%	0%	18%	22



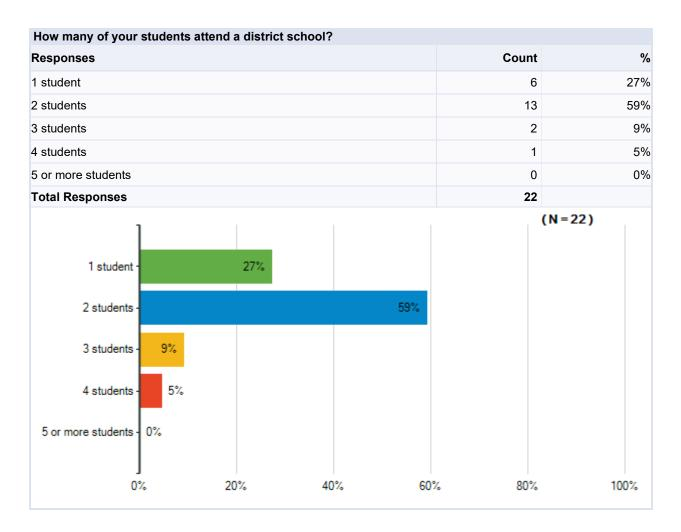
		Strongly Agree	Agree	Disagree	Strongly Disagree	Don't Know	Total Responses
		8	12	2	0	0	
a)	My student's school is clean.	36%	55%	9%	0%	0%	22
		7	10	3	0	2	
b)	My student has the resources needed for classes.	32%	45%	14%	0%	9%	22
	My student's school is well- maintained, with working air	9	12	1	0	0	
c)	conditioning and heat, adequate lighting, and well- kept grounds.	41%	55%	5%	0%	0%	22
	Му	student's sch	ool is clean	36%	55%	9% (	N=22)
	My student has the resou	irces needed	for classes	32%	45%	14% 9% (	N=22)
		maintained v	with working				
	My student's school is well- air conditioning and he	at, adequate		41%	55%	د <mark>(</mark>	N=22)
		at, adequate	lighting, and -	41%	559	•	N=22)

Culture and ClimateThinking about Hutchison Elementary , how strongly do you agree or disagree with each of the following statements?

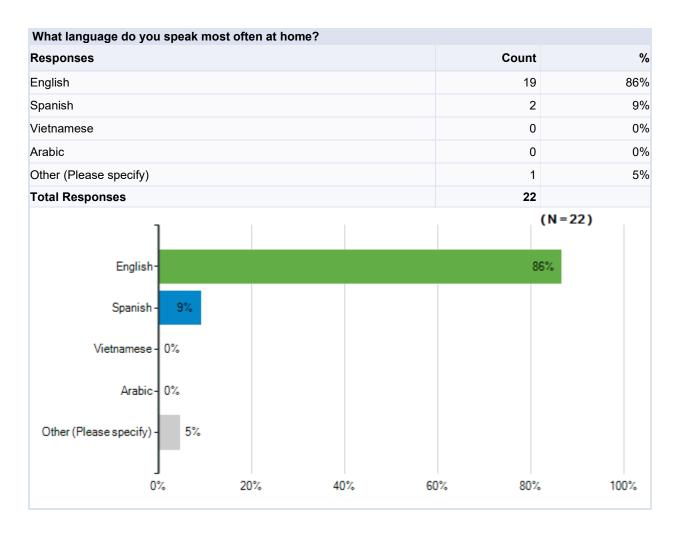
Culture and ClimateThinking about Hutchison Elementary , how strongly do you agree or disagree with each of the following statements?

		Strongly Agree	Agree	Disagree	Strongly Disagree	Don't Know	Total Responses
	School leaders and staff at my student's school are	12	8	1	0	1	
(a)	welcoming to families of all cultures.	55%	36%	5%	0%	5%	22
	School leaders and staff at my student's school are	13	6	1	0	2	
(b)	welcoming to families of all economic backgrounds.	59%	27%	5%	0%	9%	22
	School leaders and staff at my student's school are	13	8	0	0	1	
(c)	welcoming to families of all races/ethnicities.	59%	36%	0%	0%	5%	22
	School leaders and staff at 12 7 0 my student's school are		0	0	3		
(d)	welcoming to families of all religions.	55%	32%	0%	0%	14%	22
	School leaders and staff at my student's school are	10	8	0	0	4	
(e)	welcoming to families who speak languages other than English.	45%	36%	0%	0%	18%	22
	School leaders and staff a welcoming	t my student's s to families of a	school are _ Il cultures.	55%	36	%	(N=22)
	School leaders and staff a welcoming	t my student's s to families of a	school are _ Il cultures.	55%	36	% (	(N=22)
	School leaders and staff a welcoming to families of al	l economic bac	kgrounds. <sup>-</sup>	59%	27	% <mark>9% (</mark>	[N=22)
	School leaders and staff a welcoming to familie	es of all races/e	school are thnicities.	59%		36% (	(N=22)
	School leaders and staff a welcoming t	t my student's s to families of all	school are I religions.	55%	323	6 14% <b>(</b>	(N=22)
	School leaders and staff a welcoming to families who sp	t my student's : eak languages	school are other than - English.	45%	36%	18% (	(N=22)
			] 0%	20% 40	)% 60%	80% 100%	•
	Strongly Agree	Agree	Disagree	Strongl	y Disagree	Don't Know	v

	Count	C
	0	09
	3	149
	3	149
	1	59
	3	14
	3	14
	9	41
	0	0
	0	0
	0	0
	0	0
	0	0
	0	0
		0
41%	(N=2	2)
, 5		(N = 21)



 Does vour student i	receive any of the following services at this	school?		
Does your student	eceive any of the following services at this	Yes	No	Total
		2	18	Responses
(a) Special Education	1	10%	90%	20
		4	18	
b) English Language	e Learner	18%	82%	22
		9	11	
(c) Gifted Education		45%	55%	20
		4	16	
(d) Disability Accomm	nodations (504 Plan)	20%	80%	20
	Special Education-10%	90%		(N=20)
	Special Education-10%	90%		(N=20)
	English Language Learner - 18%	82%		(N=22)
	Gifted Education - 45	%	55%	(N=20)
	Disability Accommodations (504 Plan) - 20%	80%		(N=20)
		40% 60%	80% 1	00%
	Yes No			



What are the best ways for the school t	to communica	te with you abo	out your stude	nt's education	?
Responses				Count	%
Mail				5	23%
Email				20	91%
Telephone				16	73%
Website				4	18%
Notices brought home by student				9	41%
In-person meetings				12	55%
Other (Please specify)				1	5%
Total Unique Responses				22	
Total Responses				67	
Mail - Email - Telephone - Website - Notices brought home by student- In-person meetings - Other (Please specify) - 5%	23%	41%	5%	91% %	
0%	20%	40%	60%	80%	100%

**Note:** Multiple answers per participant possible. Percentages added may exceed 100 since a participant may select more than one answer for this question.

Responses			Count	%
Email			15	68%
District All-Call system (Skylert)			0	0%
District website			2	9%
Facebook			0	0%
Twitter			0	0%
Notice brought home by student			5	23%
From another parent			0	0%
From a District employee			0	0%
Local news media (TV, radio, newspaper, website)	)		0	0%
Other (Please specify)			0	0%
Total Responses			22	
	1		(N	=22)
Email			68%	
District All-Call system (Skylert)	0%			
District website	9%			
Facebook	- 0%			
Twitter	- 0%			
Notice brought home by student	-	23%		
From another parent	- 0%			
Example District conductor	- 0%			
From a District employee				
Local news media (TV, radio, newspaper, website)	- 0%			
	1			